

Assembly Instructions

20-Year Warranty


To view our full warranty, please visit trexfurniture.com/warranty

Share your space

We love to see where our furniture ends up — snap a pic and share it with us on Facebook! facebook.com/trexfurniture

Having Trouble?

If you have questions or concerns regarding assembly instructions or missing parts, please contact us at **(877) 907-TREX** (8739) or email **support**@trexfurniture.com



TXC71 Rockport Club Sofa

Cleaning Tips

Keep your Trex Outdoor Furniture™ looking brand new:

For a quick clean:

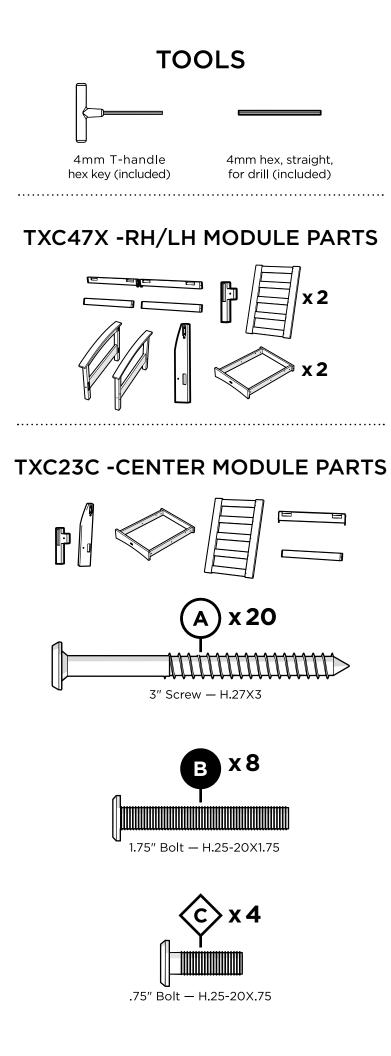
Simply wipe down with soap and water.

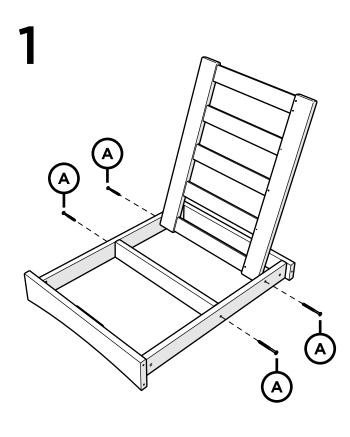
For a deeper clean:

You'll need:

- » $\,^{1\!\!/}_{3}$ bleach and $^{2\!\!/}_{3}$ water solution
- » clean cloth
- » soft bristle brush

Wipe on solution with your cloth and let it sit on the lumber for a few minutes (this will not affect the color). Then, loosen any dirt and debris that may catch in surface grooves with a soft bristle brush; hose down to rinse.





Repeat this step for (3) sections

